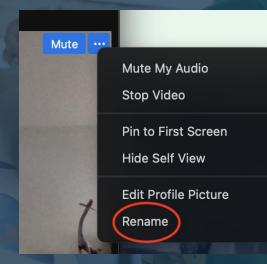
Welcome!

Attendance Sign-In





Please sign-in, say hello in the chat, and add your district to your display name.



 Click on the three dots in your video box.
Go to "Rename"
Add your district name [Name, District].

> MEADOWS MENTAL HEALTH POLICY INSTITUTE

|1

Mapping Student Pathways and Action Planning

Advancing School Safety & Student Wellness Executive Learning Community February 18, 2025

Our Team Facilitating Today





Melissa True, M.Ed.

Vice President of Education and Strategy

Edna Henderson, LCSW

Director of Youth and Family Mental Health



Neena Saulsberry-Gates, M.Ed.

Director of School Mental Health



Priscilla Aguilar M.Ed

Senior Project Manager for Child and Family Policy



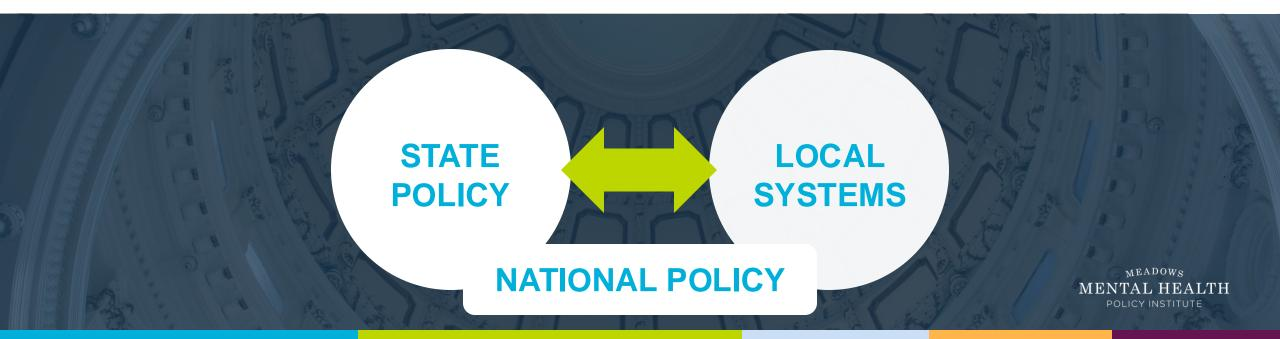
Katy Walterscheidt

Project Manager

Vision, Mission, Core Change Strategy

Vision: We envision Texas to be the national leader in treating people with mental health needs.

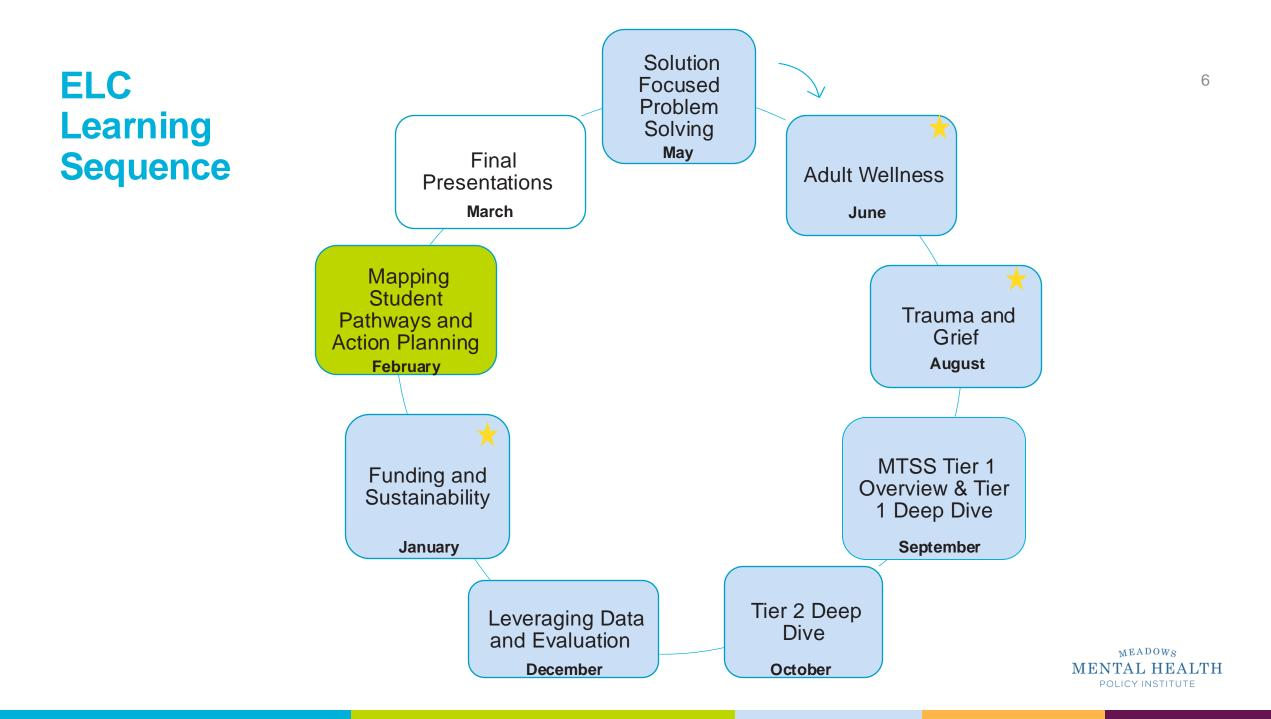
Mission Statement: Independent and nonpartisan, the Meadows Mental Health Policy Institute works at the intersection of policy and programs to create equitable systemic changes so all people in Texas, the nation, and the world can obtain the health care they need.



Cohort Norms

- Participate
- Be present
- Engage with vulnerability
- Share
- Give feedback





Updates

School Finance Webinar



Networking

Introduce yourself in the breakout room and discuss:

Does your district have a DAEP (Disciplinary Alternative Education Program)?

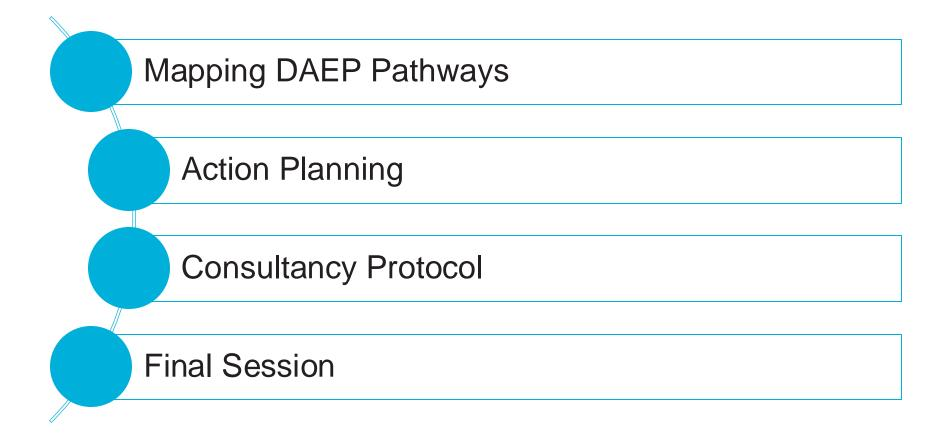
If so, describe it.

If not, what happens to students?





Agenda



Learning Objectives

Identify opportunities to reduce exclusionary placements.

Draft your action plan to reduce exclusionary discipline.

2

Receive feedback on your action plan.

Framework Connection

- 1. District-level Leadership & Systems
- 2. Clear Discipline Processes & Continuum of Interventions
- 3. Equitable Discipline Policies & Code of Conduct Revision
- 4. Behavioral Health Infrastructure & Proactive Supports
- 5. Discipline Data Systems & Progress Monitoring



Mapping Student Pathways

Disciplinary Alternative Education Programs

(DAEP)

DAEP Placement Challenges

Challenges with DAEP placements include:

- Little attention to the root cause of the behavior resulting in DAEP placement.
- Lack of support for students transitioning back to their home campus.
- No (or few) substance use education and mental health resources and support.
- Lack of regular connection between home campus administrators and teachers and DAEP students.



Learning Community Goal



Our goal is to **divert** youth from disciplinary placements and prevent justice involvement.



Diversion Opportunities: Best Practices in Schools

DAEP best practices include:

- Robust behavioral health services that address the root cause of the behavior.
- Opportunities to reduce the DEAP length of stay.
- Substance use education and diversion options.
- A structured reentry plan that includes meetings with a transition team composed of the student, their caregivers, teachers, and administrators upon their return.

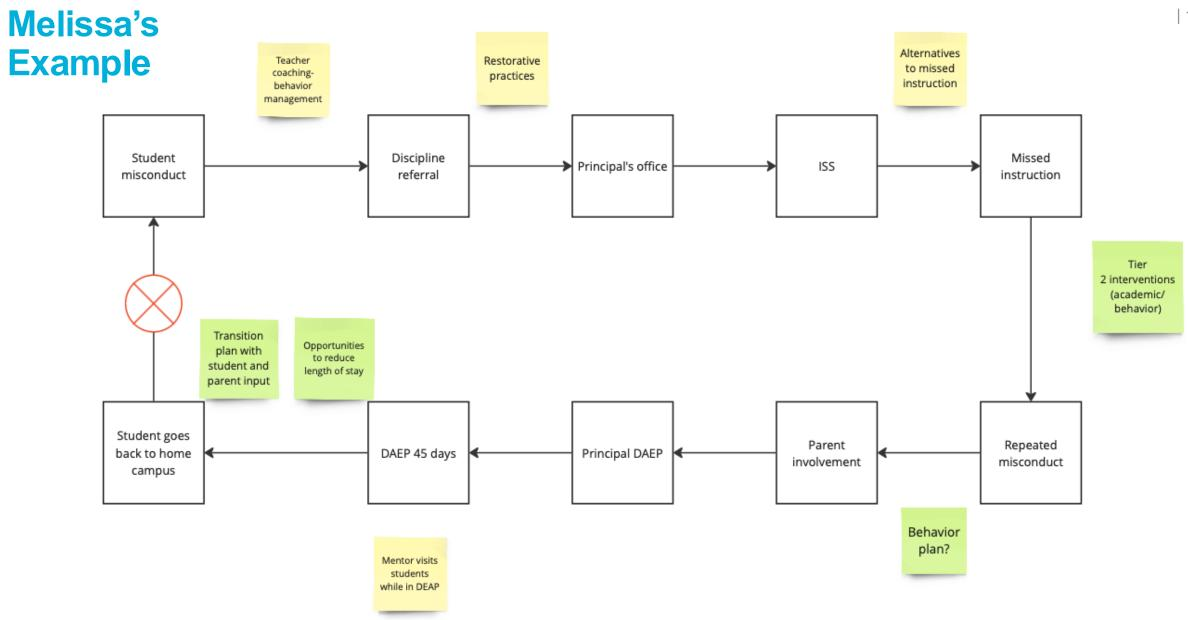
| 15

Mapping the Pathway To And From The DAEP

In your small groups, you will virtually map a student's journey to the DAEP.







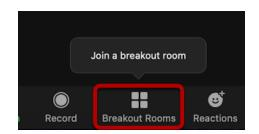
 ΓH

Mapping Activity

1) You can build your map on Miro, an interactive whiteboard- try it with us!

- We recommend that only 1 member for your group adds to the board during the mapping activity.
- 2) You can create an outline on google docs.

When prompted, access your district breakout room by clicking "breakout room" at the bottom of your Zoom screen. Districts are in alpha order.





Report Out

Assign 1 person to report out to the full group.



Summarize your map and share diversion opportunities. Gather additional ideas and resources from the group.

| 19

Action Planning

Expectations and Work Time

Reminder: Action Plan Expectations

The Learning Community experience will conclude the next session with a presentation of an action plan focused on reducing exclusionary discipline.

- Activities in the action plan build towards the final presentation.
- Your team will present its action plan at the next ELC session.
 - Send your presentation to Edna by March 26th.
 - Presentation options include:
 - 1. Sharing your completed action plan template.
 - 2. Creating a PowerPoint presentation.

Action Plan Work Time

- Work on your Action Plan Draft with your district team.
- 30 minutes






Consultancy Protocol

Cross-District Collaboration

Action Plan Reflection Questions

- What challenge or opportunity would you like feedback or support on?
- Why is this challenge important?
- What makes it difficult to address?
- What situation or obstacle do you need clarity or fresh perspective on?
- What strategies or approaches have you tried already?
- How can others help you think through this issue?



Consultancy Protocol: Cross-District Collaboration

Protocol	Time
1. The client will describe their action plan and what they'd like feedback on.	2 min
2. Consultants will ask the client clarifying questions & give feedback.	3 min



| 25

Final Session

Action Plan Presentations

Presentations



Come ready to share your action plan template or a PowerPoint presentation.



Each district will have a maximum of 10 minutes to present.



There will be dedicated time for questions and answers.



Expect to be present for the full 3-hour session.



Feedback Survey & What's Coming Up Next

Feedback Survey



Coming up next...

March 27, 2025

Final Presentations

Questions

Melissa True Vice President of Education and Strategy <u>mtrue@mmhpi.org</u>

Edna Henderson, LCSW Director of Youth and Family Mental Health ehenderson@mmhpi.org

Thank You!

MEADOWS MENTAL HEALTH POLICY INSTITUTE

Meadows Institute DALLAS

PASO del NORTE CENTER Meadows Mental Health Policy Institute FOR MENTAL HEALTH

Meadows Institute PANHANDLE

TRAUMA AND GRIEF CENTER AT THE HACKETT CENTER CENTER FOR CHILD AND FAMILY WELLNESS CENTER FOR JUSTICE AND HEALTH CENTER FOR HEALTH SYSTEM TRANSFORMATION